SUNNEX HT - 10W HALOGEN





The task lighting series in this brochure are sold in Sunnex standard design in accordance with information about quality and design stated here, or upon special inquiry, supplied by Sunnex. Variation may arise in certain components.

To avoid risk of injury, all assembly and installation shall be performed by personnel with necessary knowledge about the product, its installation and user environment.

The products shall, where appropriate, be installed as per applicable installation instructions. The product shall be installed and used in accordance with applicable electrical regulations for the country in which it is used and other applicable regulations in the area.

Because halogen bulbs produce significant heat, necessary precautions

must be taken to avoid risk of fire and resulting damage. Sunnex will not be held accountable for design changes made after the printing of this brochure.

This brochure replaces all previous information about the products it contains.



Sunnex is certified according to ISO 14001:2015 & ISO 9001:2015

info@sunnex.se www.sunnex.se

WARRANTY POLICY

Sunnex warrants that products in this document "Instructions to use" shall be free from defects in material and workmanship and this warranty shall remain in force and effect for a period of three (3) years from and after the date of its delivery ("Warranty Period") provided that this warranty shall be subject the following conditions:

- (a) The Sunnex installation instructions shall have been strictly complied with in all respects by the party performing the installation of the product.
- (b) The product shall have been used only for the purposes for which it is intended and shall not have been abused, damaged or modified during installation or from usage. The product cannot be altered, equipped with other components or accessories than orginally supplied.
- (c) Ordinary wear and tear shall not be covered by the terms of this warranty.
- (d) Written notice to Sunnex of the defective product shall be given within the Warranty Period.

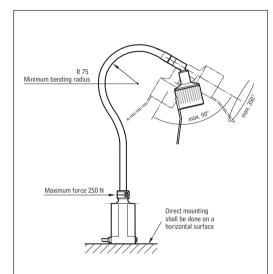
If a product is found to be defective and the provisions of this section have been complied, Sunnex will repair or replace the product, at its expense.

Other than as herein expressly set forth there are no warranties made or given herein with respect to a product and the warranties given in statement are in lieu of all other warranties, which are hereby disclaimed. In particular, there are no express or implied warranties, and no warranty of merchantability or fitness for a particular purpose. Sunnex will not be liable for any special, indirect, incidental or consequential damage, loss, cost or expense whatsoever arising from the installation or use of a product or from any other cause.

Karlstad, April 27, 2023

Johan Karlsson

CEO



In order for the Sunnex Warranty Policy to be valid, the instructions to use, as illustrated above, also must be followed.

»» CHOOSE THE RIGHT LIGHTING

There are different task lighting series available from Sunnex. Each series is designed with its own unique properties as regards light ergonomics, heat production, adjustability and impact resistance.

Together with each task lighting series, you will find a Lux diagram that shows the intensity and distribution of light produced by each particular lamp. The measurement is taken at a distace of 0,5 meters. Using the Lux diagram, you can select which product will produce the particular light qualities you desire.

There are also other features that can effect your choice of the right tasklight for your application, please find more info on www.sunnex.se or contact us.

>>> MOUNTING EQUIPMENT

Standard mounting equipment for all Sunnex lights is a base with four holes for direct mounting. Should you wish to have a different means of attachment, such as a C-clamp or a magnetic base, you can order this separately.

>>> DIFFERENT KINDS OF ARMS

Choose between a bendable flexible gooseneck arm and a spotlight arm. Some models can also be equipped with an articulated arm.

>>> VOLTAGE

In most cases, Sunnex task lighting is available for any of the following voltages; 12, 24, 120 and 230V.

Make sure that the power supply connection voltage corresponds to the rated voltage, see label on your lamp.

>>> SAFETY STANDARDS

Sunnex lighting products are designed and manufactured according to applicable safety standards and regulations. Some models have endorsements from both European and American testing institutes. Sunnex is constantly developing the lighting designs, and certain models may have received different approvals since this brochure was printed. Please contact your local dealer, or Sunnex directly, for updated information on which approvals a particular model currently holds.

»» CLASSIFICATION SYSTEM

To classify lighting equipment for its resistance to contact with, and penetration by, solid objects and water, we use the IP-Class system. Unless otherwise stated, all Sunnex task lighting meets requirements IP20. This is an industry standard, implying a certain resistance to dust. Most Sunnex standard task lights are also available in IP65, which means that it is both dust-proof and water resistant.

>>> STANDARD COLOURS

The standard colour for Sunnex task lighting, unless otherwise stated, is black. Some models are also available in the optional colour offwhite, RAL 9002.

SYMBOLS

>>> SAFETY STANDARDS AND REGULATIONS

All Sunnex lighting products are designed and manufactured according to the following European regulations: Sunnex Lighting products are made according to Directive 2015/863/EU, Restriction of Hazardous Substances in electrical and electronic equipment (RoHS). Sunnex company is also fulfilling its obligations towards the Directive 2012/19/EU, Waste of Electrical and Electronic Equipment (WEEE) as a member of the Swedish organization El-Kretsen, see also www.el-kretsen.se.

Our products comply with the regulations in the REACH directive -1907/2006/EC, as to the candidate list of SVHC's (Substances of Very High Concern). Updates of the candidate list are regularly published. Where applicable Sunnex products also comply to the EMC-directive -2014/30/EU and Low Voltage directive -2014/35/EU.

CE

***** THE CE MARK**

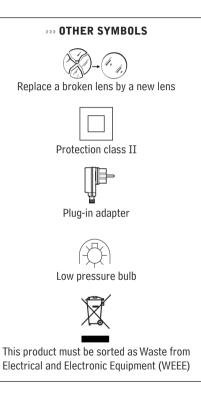
For products falling under the scope of any of the CE marking directives, the CE mark is mandatory.



>>> **THE S MARK** The S mark is evidence that the product has been tested and approved by Intertek as meeting minimum requirements of prescribed and harmonized European Union standards.



>>> **THE ENEC MARK** The ENEC mark certifies the compliance of a product with the harmonized European Union standards.



SUNNEX HT - 10W HALOGEN

>>> TECHNICAL DATA

Main voltage:	230V/AC/50Hz or 12/24V AC/DC
Nominal effect:	10W, 110Lm
Class:	III
IP-Class:	IP20
Equipped with:	Magnetic plug-in transformer 230V/12V/20W Halogen bulb – 10W/G4

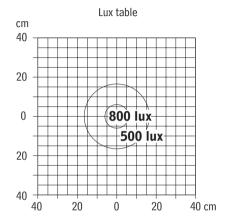
>>> MOUNTING INSTRUCTIONS

Mount the lamp on a horizontal surface with the four attached screws. Hole pattern, see dimensional drawing on page 23.

Available for the Gooseneck arm and Spot arm are also Sunnex mounting accessories; Magnetic base, C-clamp, Wall bracket and Desktop base. Plug in the transformer to 230V main socket. On/off function is handled with switch in lampbase.

>>> CHANGE THE HALOGEN BULB

Disconnect transformer from main socket. Allow the bulb to cool down for a few minutes. Gently dismantle the front part of lamphead, pull out the broken bulb and replace with a new bulb. <u>Do not touch the bulb with bare hands!</u> Push front part back on to lamp until it snaps in place.



>>> NOTE

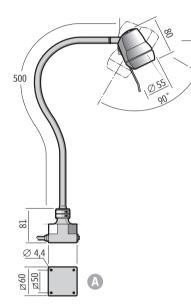
Use only Sunnex original parts to secure the function and performance of Sunnex lighting series.

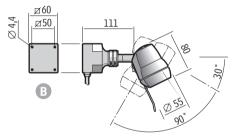
If the lens is broken, it must be replaced by a new lens.

Contact your local dealer if you are unsure how to handle replacements on Sunnex HT.

SUNNEX HT - 10W HALOGEN

30°





A Sunnex HT – Gooseneck arm

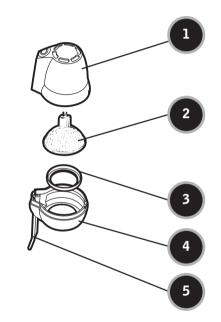
- >>> Arm length; 500 mm
- >>> 230/12V plug-in transformer
- >>> 12 or 24V sub base
- >>> With swivel joint lamp head
- >>> With or without dimmer (with dimmer - low voltage models only)
- >>> IP-Class; IP20
- >>> Colour; Black or White RAL 9002
- >>> Dichroic reflector lamp as an option

B Sunnex HT – Spot arm

- >>> 230/12V plug-in transformer
- >>> 12 or 24V sub base
- >>> Single swivel joint in lamp head
- >>> With or without dimmer (with dimmer - low voltage models only)
- >>> IP-Class; IP20
- >>> Colour; Black or White RAL 9002
- >>> Dichroic reflector lamp as an option

SUNNEX HT – REPLACEMENT PARTS

Component	Part No.
1. Lamp head	18245
2. Halogen light bulb 12V/10W/36°	18828
3. Support ring	18281
4. Lamp shade	18057
5. Distance arc	18010



ACCESSORY		Fits model	Info	Part No.
Screw clamp		All with std. base M4 x 20 (4x)	Max. grip 42 mm	14020
Magnetic base	Ø 90 alt. 110	HT/HS/HM/LS/Lumius/Pluto/Tellus HF/CL/Solus 6/Solus 9 M4 x 20 (4x)	Ø 90 mm Ø 110 mm	14000 12010

ACCESSORY	Fits model	Info	Part No.
Wall mount	All with std. base M4 x 20 (4x)	L-bracket 50 x 80 mm	14030
Desktop base	All with std. base Suitable screws (4,0 x 25) included	Ø 200 mm	14015
Trolley base	All with std. base M4 x 20 (4x)	Height 750 mm	14024
	info@sunnex.se www.sunnex.se		

ACCESSORY	Fits model	Info	Part No.
Reflector - Standard	HS	Spot (standard)	15128
	HS	Superspot	15127
	HS	Flood	15123
	HM	Spot	18003
	HF	Flood (standard)	13821
Reflector - Dichroic lamp هجم	HT	12V/10W - 36° light cone	18828
	HS	12V/20W - 10° light cone	15124
	HS	12V/20W - 36° light cone	15126
	HM/HF	12V/35W - 38° light cone	13071
	HF	12V/50W - 38° light cone	13072
	HF	12V/75W - 38º light cone	13073

ACCESSORY		Fits model	Info	Part No.
Halogen bulb	ŕ	HT/HS	24V/10W	15144
	<u>F</u>	HT/HS	24V/20W	15141
	Ϋ́Τ	HS	12V/5W	15142
		HS	12V/10W	15145
		HS	12V/20W	15140
		HM/HF	12V/35W	13830
		HM/HF	24V/35W	13837
		HF	12V/50W	13831
		HF	12V/75W	13832
		HF	24V/50W	13834
		HF	24V/75W	13835

ACCESSORY		Fits model	Info	Part No.
Transformer		HT/HS/HM/HF HT/HS/HM/HF	230V/12V - Max. 75W, IP44 230V/24V - Max. 75W, IP44	12030 12035
Transformer - plu	ıg-in	HT/HS HM/HF	230V/12V - Max 20W 230V/12V - Max 50W	14051 12045
AC/DC-Adapter		Pluto/Tellus/Solus6/Solus9/Lumius/LS CL-LED/Luxor (Euro)	100-240V/24VDC Max 15VA, IP44	33901
		Pluto/Tellus/Solus6/Solus9/Lumius/LS (UK)	100-240V/12VDC Max 12VA, IP44	33902
		Pluto/Tellus/Solus6/Solus9/Lumius/LS (US)	100-240V/12VDC Max 12VA, IP44	33906
		Pluto/Tellus/Solus6/Solus9/Lumius/LS CL-LED/Luxor (CH)	100-240V/24VDC Max 15VA, IP44	33907

info@sunnex.se www.sunnex.se

ACCESSOR	Y	Fits model	Info	Part No.
Lens/Glass	$\begin{pmatrix} y_{1} & y_{1} \\ y_{2} & y_{3} \\ y_{3} & y_{3} \\ y_{4} & y_{5} \\ y_{5} & y_$	HT	Frosted (standard)	18009
	sel sel	HT	Clear	18007
	(1) (1) (1) (1) (1) (1) (1) (1) (1) (1)	HS/Tellus	Clear (standard)	15402
		HS/Tellus	Frosted	15112
		HS/Tellus	Red	15114
		HS/Tellus	Green	15110
		HM/Lumius	Clear (standard)	18004
		HM/Lumius	Frosted	18005
		HM/Lumius	Red	18831
		HM/Lumius	Green	18917
		HF	Clear (standard)	13825
		HF	Frosted	13826





Sunnex Equipment AB	PO Box 2084, 650 02 Karlstad, Sweden / Körkarlsvägen 4, 653 46 Karlstad, Sweden Tel.: +46 54 555 160 Fax: +46 54 555 169 Email: info@sunnex.se Internet: www.sunnex.se				
Sunnex Equipement Sarl			F-13799 Aix-en-Provence, Cede Email: info@sunnex.fr	ex 3, France Internet: www.sunnex.fr	
Sunnex Inc.	8001 Tower Drive, Charlo Tel.: +1 508-651-0009	, ,	Email: sales@sunnex.com	Internet: www.sunnex.com	